Facilities Management

FM Key Performance Indicators



Key Performance Indicators

Process/Function	KPI	Goal	Actual	Trend
Energy Conservation	Energy Usage Index (BTU/SF)	- 5%	- 3% YTD	Improving
Waste Reduction	Waste to Landfill	- 3%	0 % YTD	Flat
Emission Management	GHG Emissions	- 10%	- 10% YTD	At Goal
Recapitalization	R&R* Capital Encumber Rate	3 Years	4 Years	Flat
Utilities Management	Recapitalization Rate	33 Years	112 Years	Flat
Preventive Maintenance	Percent on time completion	100%	82%	Improving
Operating Budget Execution	Variance to Budget	+/- 1%	+1.9% YTD	Declining
Utility Budget Execution	Variance to Budget	+/- 5%	+12% YTD	Improving
Service Request Completion	Open More Than 30 Days	<25%	76%	Improving
Local Resident Employment	Compliant Contracts	95%	92%	Improving

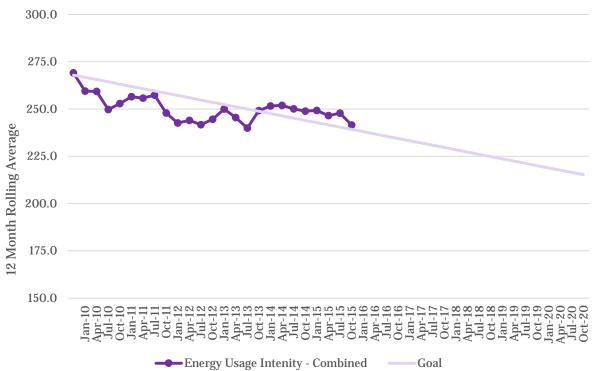
^{*}R&R is Renewal and Replacement, an annual capital allocation applied to buildings, grounds and installed equipment to extend the service life of Northwestern facilities.

Process/Function	КРІ	Goal	Actual	Trend
MBE/FBE** Use	Compliant Contracts	95%	80%	Declining
Inlease/Outlease Management	Review Time	<10 Days	1 Days	At Goal
Tenant Management	Satisfaction Rate	80%	TBD	TBD
Move Inspection Execution	Service Rating	>90%	100%	At Goal
Digitization	Scanned Documents per Month	>800	1,594	At Goal
Planning Data Access	Request Fulfillment Time	<1 Day	0.1 Days	At Goal
Planning Data Accuracy	Data Deficiencies	78,000 sf	196,000 sf	At Goal
Injury Management	Annual OSHA Injuries	<8/year	1 YTD	At Goal
Capital Plan Execution	Actual at or below Budget	>95%	95%	At Goal
Project Cash Flow	Actual to Plan	+/- 5%	- 10%	Flat
Design Quality	Receive Major Design Award	1/year	1 YTD	Improving

 $^{{\}bf **MBE/FBE} \ are \ Minority \ and \ Female \ Business \ Enterprises.$

Energy Conservation





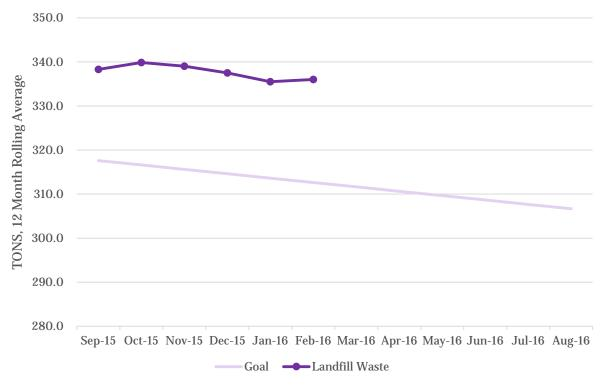
C	% Reduction
Campus	(2010 Baseline)
Evanston	8%
Chicago	14%
Combined	10%

- f(design, construction, technology, operations, occupant behavior)
- KPI goal is 20% reduction by 2020 (5% reduction in FY16)
- Initiatives: Design specifications; retro-commissioning; audits; occupant engagement
- FM Leader: Julie Cahillane

^{*}Note: Energy Use Intensity is an internationally recognized standard where all energy inputs are converted to thousand British Thermal Units and divided by the portfolio square footage.

Waste Reduction

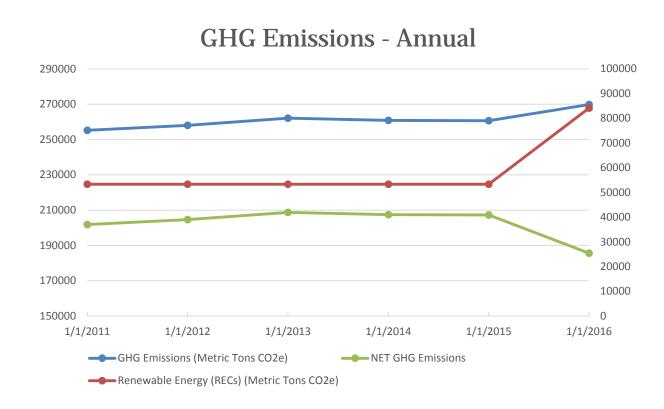




Campus	% Reduction (2009 Baseline)
Evanston	10%
Chicago	20%
Combined	13%

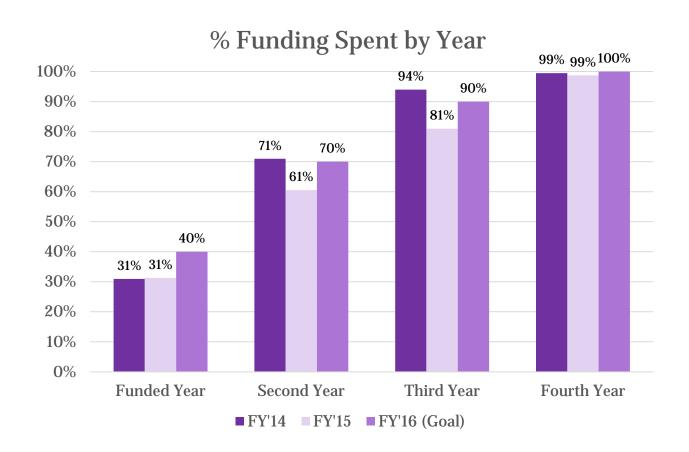
- f(purchasing, reuse, recycling, diversion, occupant behavior)
- KPI goal is 30% reduction in waste to landfill by 2020 over 2009 baseline (3% reduction in 2016)
- Initiatives: Improve reuse programs; single-stream recycling; bin location; engagement and education
- FM Leader: Julie Cahillane

Emission Management



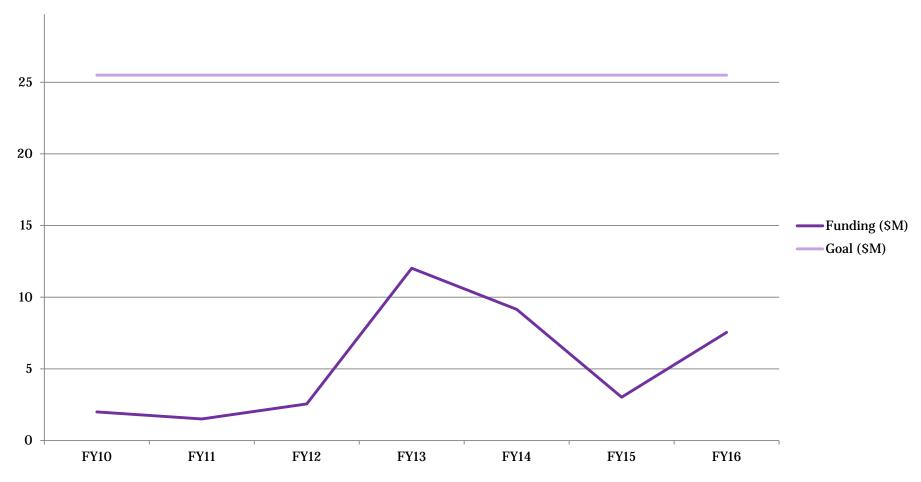
- f(design, construction, operation, fleet, commuting, sources, offsets)
- KPI goal is 30% reduction vs 2010 by 2020, carbon neutral by 2025 (10% reduction in 2016)
- Initiatives: PPA, renewable certificates; carbon offsets; cogeneration; efficiency; commuter incentives
- FM Leader: Julie Cahillane

Recapitalization



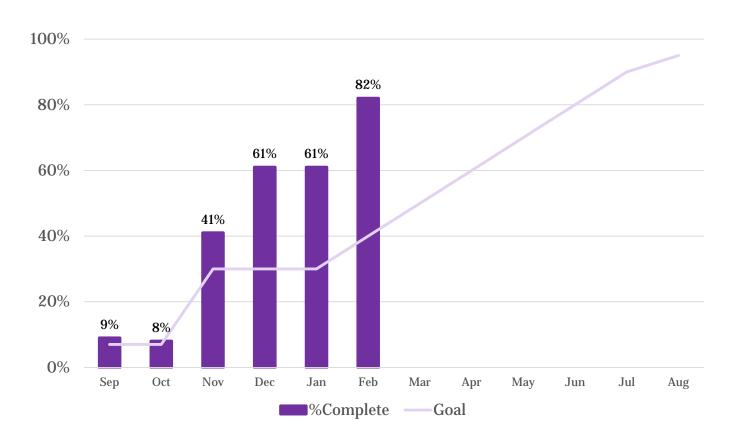
- KPI goal is 100% of R&R funding spent within 4 Years of issue date
- f(staffing, contracting, space/system access, permitting)
- Initiatives: Early Design; Early Permitting; Indefinite Delivery, Indefinite Quantity (IDIQ) Contract Vehicles
- FM Leader: Gary Wojtowicz

Utilities Management - Life Cycle Renewal



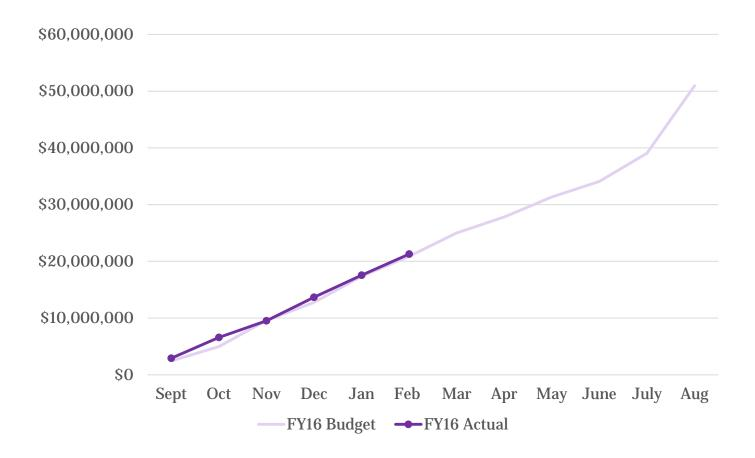
- KPI goal is replacement recapitalization rate of 33 years (3% renewal per year on \$850M plant value)
- f(staffing, funding, shut-down feasibility, site access)
- Initiatives: site services inventory, GIS
- FM Leader: Gary Wojtowicz

Preventive Maintenance Completion



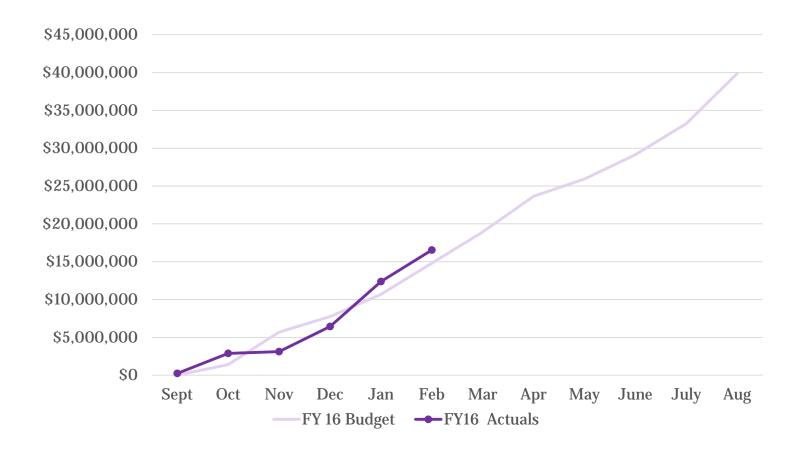
- KPI goal is 95% completion of PM work orders within 30 days of scheduling
- f(staffing, funding, CMMS functionality, shut-down feasibility)
- Initiatives: Nov'15 EVENG PM restart, improve workflow with FAMIS mobile app, planning, scheduling, and real-time monitoring of work by RE, schedule adjustment
- FM Leader: Gary Wojtowicz

Monthly Operating Budget Execution



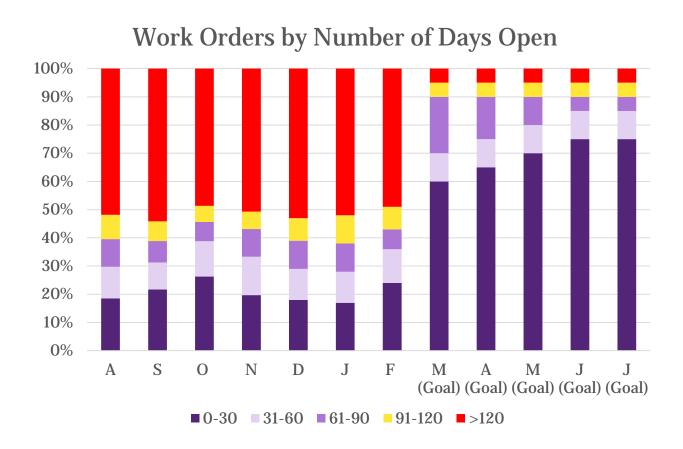
- KPI goal is +/- 1% (historical annual trend is -4.3% to +10.9%)
- f(work orders, forecasting, labor, materials, sf, scheduling, planning, contractor, contracts)
- Initiatives: improve payment process; improve reporting; monthly variance justification
- FM Leader: Liz Schaps

Monthly Utility Budget Execution



- KPI goal is +/- 5% (historical annual trend is -6.3% to +7.7%)
- f(unit cost, forecasting, usage)
- Initiatives: sourcing strategy; improve reporting; monthly variance justification
- FM Leader: Liz Schaps

Service Request Tracking



- KPI goal is < 25% open more than 30 days
- f(staffing, planning and scheduling, space/system access, close out procedures)
- Initiatives: FAMIS mobile app, revise close out procedures, real-time monitoring of closing rates
- FM Leader: Gary Wojtowicz

Monthly Local Resident Employment



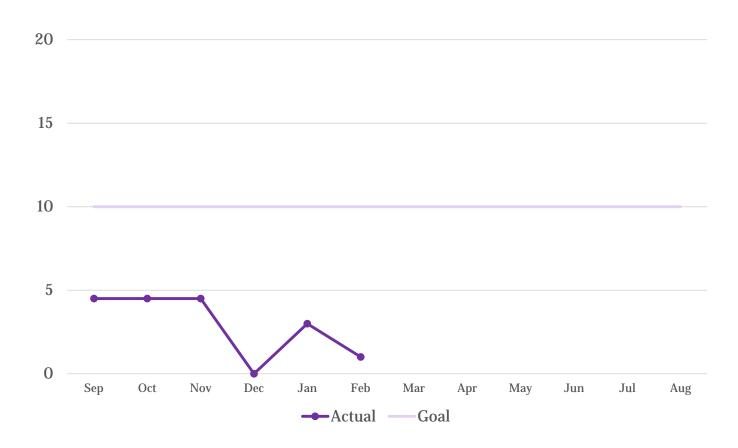
- KPI goal is > 95% of Contracts Compliant with Policy
- f(contracts \$, labor market, labor hours, Evanston effort, NU/Contractor effort)
- Initiatives: Data collection in order to ensure improved compliance
- FM Leader: Liz Schaps

Monthly Minority and Female Business Enterprise Use



- KPI goal is 95% of Contracts Compliant with Policy
- f(contracts, bids, labor market)
- Initiatives: TBD new program
- FM Leader: Liz Schaps

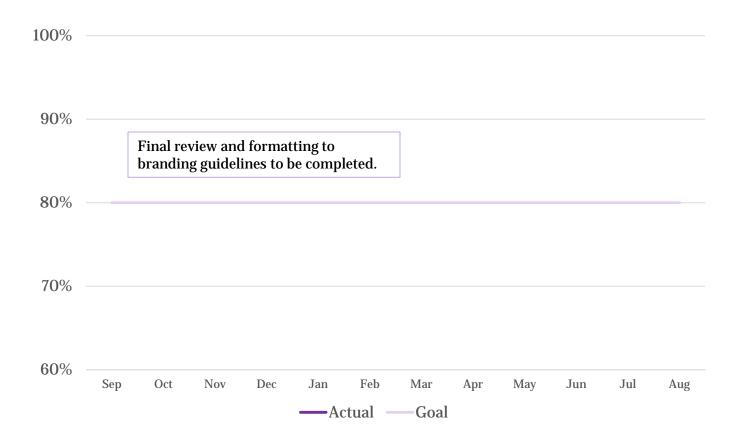
Inlease/Outlease Management - Contract Review Time



- KPI goal is to complete contract reviews in 10 days or less
- f(schools requirements, landlords response, attorney response)
- Initiatives: Adding staff capacity, development of staff, lease management software
- FM Leader: Ranee Berliant

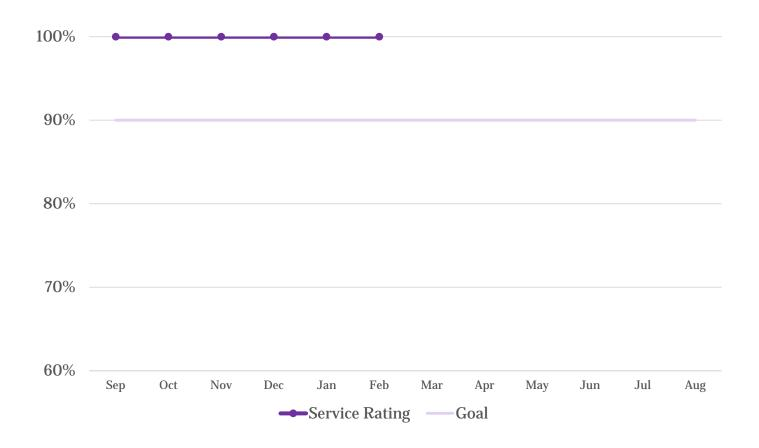
Tenant Management - Satisfaction Rate

*(Survey being developed - anticipated roll out by year end)



- KPI goal is service rating of "Good" or "Excellent" of 80% or higher as a percentage of total responses
- f(operations response time, quality of housing, quality of move-in procedures, effective communication)
- Initiatives: Development and execution of survey
- FM Leader: Ranee Berliant

Move Inspection Execution - Property Readiness



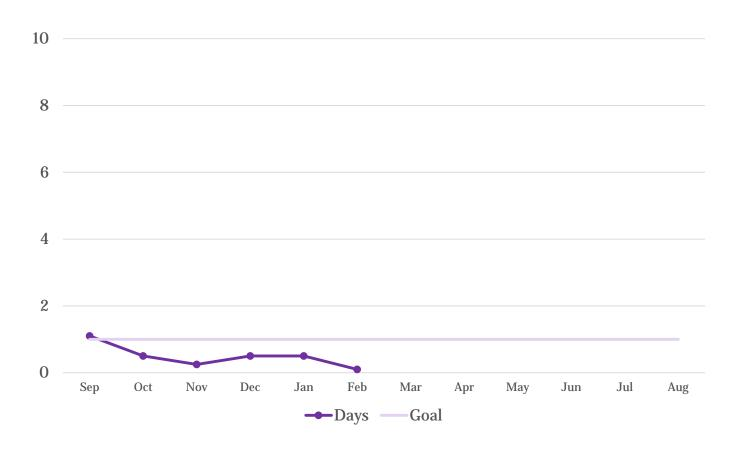
- KPI goal is service rating of "Good" or "Excellent" of 90% or higher as a percentage of total responses
- f(effective communication with tenant, capacity and capability of staff)
- Initiatives: Commitment of staff to execute and management to track
- FM Leader: Ranee Berliant

Digitization- Number of Documents Scanned per Month



- KPI goal is 800 documents per month.
- F(Number of documents scanned)
- Initiatives: Accessibility/Distribution of Space, Building & Campus Information
- FM Leader: Paul Weller

Document Requests- Average Fulfillment Time (Days)



- KPI goal is to have document requests fulfilled within one business day.
- f(timely provision of information)
- Initiatives: Responsiveness to Customer Requests for Documents
- FM Leader: Paul Weller

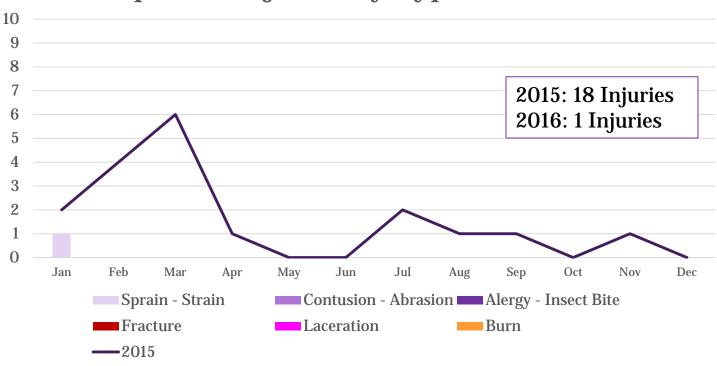
Planning Data Accuracy - Square Footage Walked



- KPI goal is to walk 78,000 SF per month.
- f(Square Footage walked)
- Initiatives: Accuracy & Reliability of Space Information
- FM Leader: Paul Weller

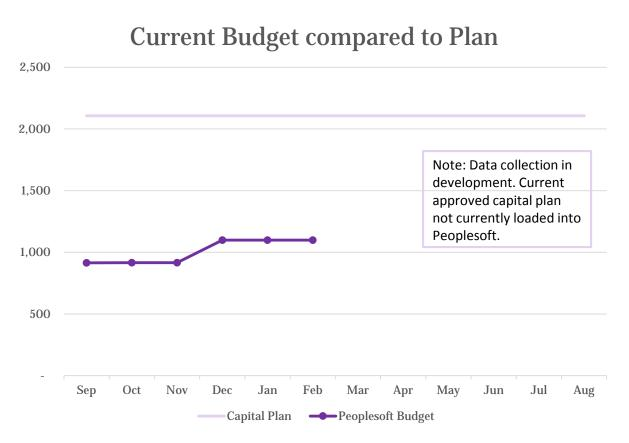
Injury Reporting by Calendar Year

Reported Injuries by Type and Month



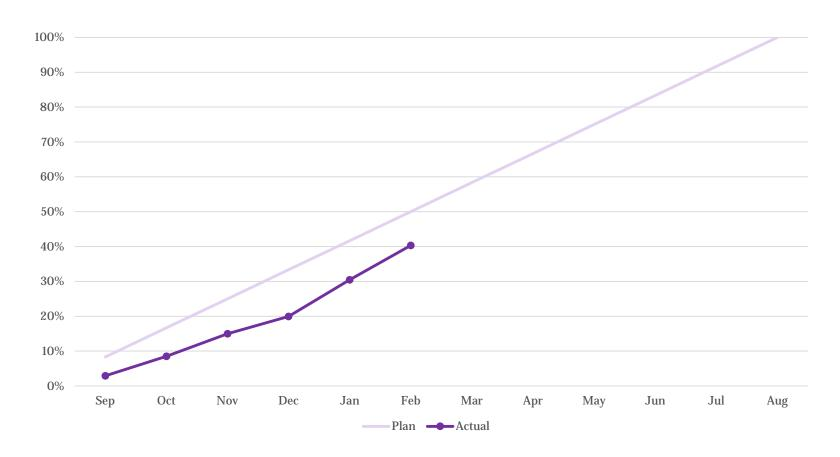
- KPI goal is <4 Reportable Cases per 100 FTE (<8 injuries per year)
- f(Equipment, Behavior, PPE)
- Initiatives: Equipment Environment Inspections, PPE Inventory Usage Tracking, Training
- FM Leader: Steve Kindrick

Capital Plan Execution



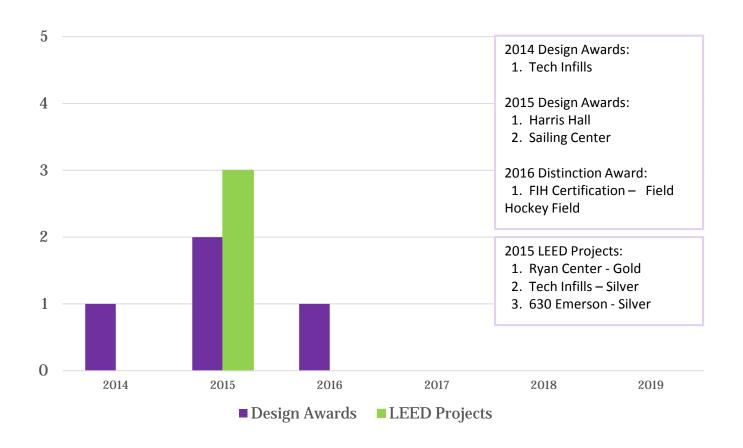
- KPI goal is Completing 95% of all projects on or under original approved capital plan budget
- f(accurate scope, infrastructure requirements, initial estimating, manage scope creep)
- Initiatives: Improved budget approval tracking and fully loaded budgets into Peoplesoft
- FM Leader: Bonnie Humphrey

Capital Project Cash Flow Management



- KPI goal is Cash Flow within 5% of Plan
- f(manage scope creep, reduce unforeseen, real time financial monitoring)
- Initiatives: Improve Financial Reporting Tools
- FM Leader: Bonnie Humphrey

Design to Enhance Campus Image and Functionality



- KPI goal is to Receive at least one Major Design Award and 2 LEED Project Certifications per Year
- f(High Quality Design Professionals, Client Collaboration, adequate budgeting)
- Initiatives: Architect Selection Process
- FM Leader: Bonnie Humphrey

Facilities Management Scale

- FM Team = 312 Full Time Equivalent
- Planning
 - 296 acres (281 Evanston, 15 Chicago)
 - 213 buildings (200 Evanston, 13 Chicago)
 - 12.4 million square feet (9.9 Evanston, 2.5 Chicago)

Design and Construction

- 105 open projects
- 42 active projects 19 design (\$1B) and 23 construction (\$0.6B)

Operations

- 60,000 work orders per year (76% Evanston, 24% Chicago)
- \$55M Operations and Maintenance (78% educational buildings)